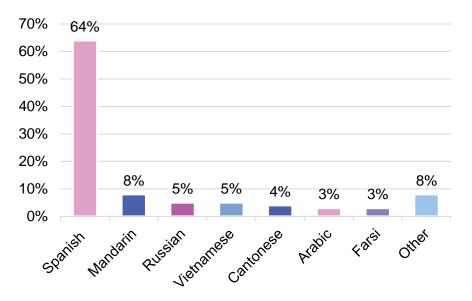


Medi-Cal Dental Services Division Los Angeles County Fact Sheet (November 2021)

Statewide Language Line Service (LLS) Call Volume

212,748 Member Calls received from July 2021 to September 2021 in the Fee-for-Service (FFS) and Dental Managed Care (DMC) delivery systems.

- 14,732 Spanish Calls were handled in-house by the dental Administrative Services Organization in FFS
- > 13,219 LLS calls
 - 10,128 (76.6%) FFS calls
 - 3,091 (23.4%) DMC calls
 - 59 languages requested
 - 92% of the LLS are comprised of the 7 languages in the chart
 - 8% are comprised of various other languages.



Statewide Provider Enrollment

| Delivery System | Billing Dental Offices | Rendering Providers Network | Active Rendering Providers |
|--------------------|------------------------------|-----------------------------------|----------------------------------|
| FFS | 5,936 | 12,186 | 8,086 |
| DMC | IC 1,055 1,790 | | 1,318 |

Los Angeles Provider Enrollment

| Delivery System | Billing Dental Offices | Rendering Providers Network | Active Rendering Providers |
|--------------------|------------------------------|-----------------------------------|----------------------------------|
| FFS | 2,211 | 3,630* | 4,031 |
| PHP | 868 | 1,437 | 1,181 |

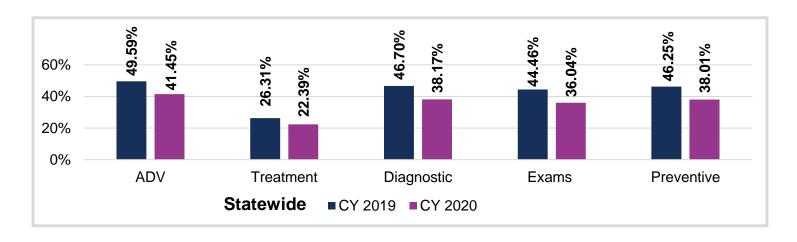
Source: DHCS dental provider data as of September 2021 excludes safety net clinics (SNC). Billing dental offices and rendering providers are based on enrollment reports and active rendering providers are based on claims of at least one service within the last two years. * Based on network data of FFS rendering providers with addresses in LA county.

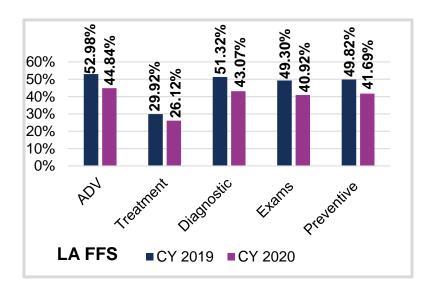
Case Management

| Delivery System | Apr-Jun | July-Sept |
|-----------------|---------|-----------|
| FFS | 29 | 24 |

Reporting Period: July 2021 to September 2021 from all counties.

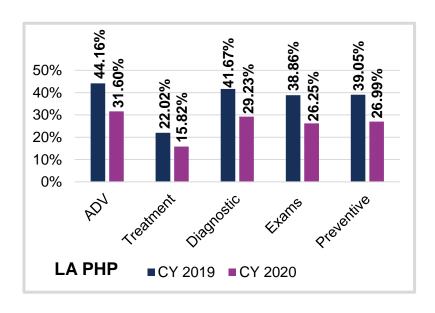
Utilization in Ages 0-20





Source: DHCS Data Warehouse as of September 2021 and includes SNC encounters.

CY 2020 data is preliminary and may change as DHCS receives more claims through CY 2021 for CY 2020 dates of service. Please refer to the <u>High Level</u>, <u>FFS</u> and <u>DMC</u> performance measures on the Medi-Cal Dental website for definitions and denominators for CY 2019 and CY 2020.



Statewide Top Procedure Counts*: Ages 0-20 in CY 2020

| Procedure | CDT | FFS | DMC | Total |
|-------------|--------------------|-----------|---------|-----------|
| Diagnostic | D0230 ^p | 6,261,531 | 189,659 | 6,451,190 |
| Diagnostic | D0120 ^p | 1,481,960 | 86,365 | 1,568,325 |
| Diagnostic | D0272 ^p | 861,014 | 27,749 | 888,763 |
| Diagnostic | D0350 ^p | 729,748 | 17,054 | 746,802 |
| Diagnostic | D0220 ^p | 532,258 | 82,299 | 614,557 |
| Preventive | D1120 ^d | 2,014,392 | 95,656 | 2,110,048 |
| Preventive | D1208 ^d | 1,450,448 | 49,461 | 1,499,909 |
| Preventive | D1351 ^d | 1,191,313 | 64,354 | 1,255,667 |
| Preventive | D1206 ^d | 516,151 | 53,379 | 569,530 |
| Preventive | D1310 ^d | 466,975 | 46,947 | 513,922 |
| Treatment | D9993 ^p | 467,042 | 27,313 | 494,355 |
| Treatment | D7140 ^p | 429,150 | 19,916 | 449,066 |
| Treatment | D2392 ^p | 387,133 | 27,111 | 414,244 |
| Treatment | D2930 ^p | 390,212 | 15,739 | 405,951 |
| Treatment | D2150 ^p | 392,767 | 8,599 | 401,366 |
| Orthodontic | D8670 ^p | 74,154 | 14,113 | 88,267 |
| Orthodontic | D8680 ^p | 11,307 | 800 | 12,107 |
| Orthodontic | D8080 ^p | 7,278 | 663 | 7,941 |
| Orthodontic | D8692 | 1,046 | 32 | 1,078 |
| Orthodontic | D8660 | 0 | 827 | 827 |

d – Dental Transformation Initiative (DTI): Within the Medi-Cal 2020 Waiver, the DTI represents a critical mechanism to improve dental health for Medi-Cal members aged 0-20 by focusing on high-value care, improved access, and utilization of performance measures to drive delivery system reform.

p – Proposition 56: The California Healthcare, Research and Prevention Tobacco Tax Act (Proposition 56) increases the excise tax rate on cigarettes and electronic cigarettes, effective April 1, 2017, and other tobacco products effective July 1, 2017. Under Prop. 56, a specified portion of the tobacco tax revenue is allocated to DHCS for use as the nonfederal share of health care expenditures in accordance with the annual state budget process.

Los Angeles County Top Procedure Counts: Ages 0-20 in CY 2020

| Los Angeles County Top I Toocdure Counts. | | | | |
|---|--------------------|-----------|--------|-----------|
| Procedure | CDT | FFS | DMC | Total |
| Diagnostic | D0230 ^p | 2,123,122 | 47,213 | 2,170,335 |
| Diagnostic | D0120 ^p | 495,505 | 31,352 | 526,857 |
| Diagnostic | D0272 ^p | 307,087 | 11,257 | 318,344 |
| Diagnostic | D0220 ^p | 182,908 | 20,534 | 203,442 |
| Diagnostic | D0350 ^p | 187,242 | 3,947 | 191,189 |
| Preventive | D1120 ^d | 664,068 | 32,360 | 696,428 |
| Preventive | D1208 ^d | 487,442 | 15,935 | 503,377 |
| Preventive | D1351 ^d | 423,834 | 23,125 | 446,959 |
| Preventive | D1206 ^d | 160,520 | 19,183 | 179,703 |
| Preventive | D1310 ^d | 162,548 | 8,886 | 171,434 |
| Treatment | D9993 ^p | 162,564 | 7,277 | 169,841 |
| Treatment | D2150 ^p | 156,973 | 3,656 | 160,629 |
| Treatment | D7140 ^p | 142,408 | 4,380 | 146,788 |
| Treatment | D2392 ^p | 109,785 | 7,471 | 117,256 |
| Treatment | D2140 ^p | 103,210 | 1,811 | 105,021 |
| Orthodontic | D8670 ^p | 23,292 | 3,281 | 26,573 |
| Orthodontic | D8680 ^p | 3,653 | 203 | 3,856 |
| Orthodontic | D8080 ^p | 2,282 | 198 | 2,480 |
| Orthodontic | D8692 | *** | ** | 377 |
| Orthodontic | D8210 | ** | *** | 235 |

d – DTI: Within the Medi-Cal 2020 Waiver, the DTI represents a critical mechanism to improve dental health for Medi-Cal members aged 0-20 by focusing on high-value care, improved access, and utilization of performance measures to drive delivery system reform.

p – Proposition 56: The California Healthcare, Research and Prevention Tobacco Tax Act (Proposition 56) increases the excise tax rate on cigarettes and electronic cigarettes, effective April 1, 2017, and other tobacco products effective July 1, 2017. Under Prop. 56, a specified portion of the tobacco tax revenue is allocated to DHCS for use as the nonfederal share of health care expenditures in accordance with the annual state budget process.

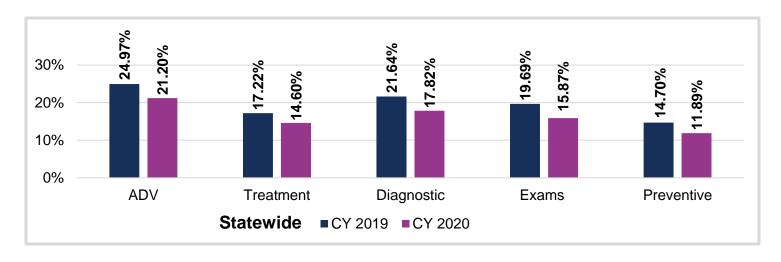
Source: DHCS Data Warehouse queried on 10/20/2021. CY 2020 data is preliminary and may change as DHCS receives more claims through CY 2021 for CY 2020 dates of service.

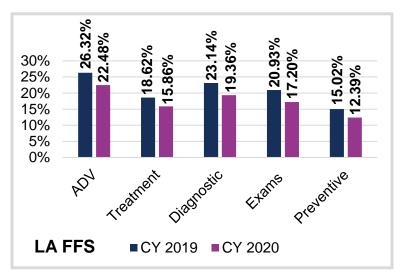
^{*} FFS & DMC, not including SNCs

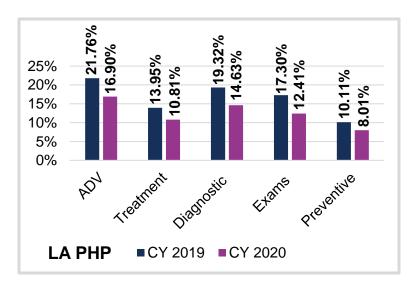
^{**} Cells suppressed for numbers less than 11

^{***} Suppressed for complementary cells.

Utilization in Ages 21+







Source: DHCS Data Warehouse as of September 2021 and includes SNC encounters.

CY 2020 data is preliminary and may change as DHCS receives more claims through CY 2021 for CY 2020 dates of service. Please refer to the <u>High Level</u>, <u>FFS</u> and <u>DMC</u> performance measures on the Medi-Cal Dental website for definitions and denominators for CY 2019 and CY 2020.

Statewide Top Procedure Counts*: Ages 21+ in CY 2020

| Procedure | CDT | FFS | DMC | Total |
|-------------|--------------------|-----------|--------|-----------|
| Diagnostic | D0230 ^p | 1,819,847 | 60,885 | 1,880,732 |
| Diagnostic | D0150 ^p | 560,010 | 44,530 | 604,540 |
| Diagnostic | D0210 ^p | 389,978 | 31,389 | 421,367 |
| Diagnostic | D0120 ^p | 305,500 | 25,233 | 330,733 |
| Diagnostic | D0220 ^p | 277,704 | 49,021 | 326,725 |
| Preventive | D1110 ^p | 499,045 | 28,230 | 527,275 |
| Preventive | D1208 ^p | 265,354 | 8,516 | 273,870 |
| Preventive | D1206 ^p | 130,046 | 9,356 | 139,402 |
| Preventive | D1999 | 569 | 18,415 | 18,984 |
| Preventive | D1330 | 0 | 11,314 | 11,314 |
| Treatment | D7210 ^p | 387,368 | 29,657 | 417,025 |
| Treatment | D4341 ^a | 287,666 | 28,500 | 316,166 |
| Treatment | D9430 ^p | 280,049 | 26,961 | 307,010 |
| Treatment | D7140 ^p | 226,751 | 13,201 | 239,952 |
| Treatment | D2392 ^p | 205,307 | 16,161 | 221,468 |
| Orthodontic | D8670 ^p | 31 | 835 | 866 |
| Orthodontic | D8680 ^p | 42 | 92 | 134 |
| Orthodontic | D8210 | 0 | 118 | 118 |
| Orthodontic | D8999 | *** | **** | 40 |
| Orthodontic | D8080 ^p | *** | **** | 28 |

a – Adult Dental Restoration: Senate Bill 97 (Chapter 52, Statutes of 2017), effective January 1, 2018, fully restored optional dental benefits for Med-Cal members age 21 and over that were not restored in May 2014.

p – Proposition 56: The California Healthcare, Research and Prevention Tobacco Tax Act (Proposition 56) increased the excise tax rate on cigarettes and electronic cigarettes, effective April 1, 2017, and other tobacco products effective July 1, 2017. Under Proposition-56, a specified portion of tobacco tax revenue is allocated to DHCS to use as the nonfederal share of health care expenditures in accordance with the annual state budget process.

Los Angeles County Top Procedure Counts: Ages 21+ in CY 2020

| | | | - | |
|-------------|--------------------|---------|--------|---------|
| Procedure | CDT | FFS | DMC | Total |
| Diagnostic | D0230 ^p | 749,360 | 30,295 | 779,655 |
| Diagnostic | D0150 ^p | 186,423 | 21,490 | 207,913 |
| Diagnostic | D0210 ^p | 128,319 | 15,565 | 143,884 |
| Diagnostic | D0120 ^p | 116,176 | 13,920 | 130,096 |
| Diagnostic | D0220 ^p | 106,017 | 19,003 | 125,020 |
| Preventive | D1110 ^p | 175,522 | 12,913 | 188,435 |
| Preventive | D1208 ^p | 91,622 | 4,125 | 95,747 |
| Preventive | D1206 ^p | 44,729 | 2,192 | 46,921 |
| Preventive | D1999 | 199 | 7,720 | 7,919 |
| Preventive | D1330 | 0** | 6,834 | 6,834 |
| Treatment | D4341 ^a | 121,721 | 17,127 | 138,848 |
| Treatment | D7210 ^p | 115,597 | 12,598 | 128,195 |
| Treatment | D9430 ^p | 92,382 | 9,766 | 102,148 |
| Treatment | D2392 ^p | 72,288 | 5,935 | 78,223 |
| Treatment | D2391 ^p | 67,865 | 4,650 | 72,515 |
| Orthodontic | D8670 ^p | 14 | 319 | 333 |
| Orthodontic | D8210 | 0 | 46 | 46 |
| Orthodontic | D8680 ^p | 12 | 28 | 40 |
| Orthodontic | D8999 | 0 | 15 | 15 |
| Orthodontic | D8080 ^p | 0 | 13 | 13 |

a – Adult Dental Restoration: Senate Bill 97 (Chapter 52, Statutes of 2017), effective January 1, 2018, fully restored optional dental benefits for Med-Cal members age 21 and over that were not restored in May 2014.

p – Proposition 56: The California Healthcare, Research and Prevention Tobacco Tax Act (Proposition 56) increased the excise tax rate on cigarettes and electronic cigarettes, effective April 1, 2017, and other tobacco products effective July 1, 2017. Under Proposition-56, a specified portion of tobacco tax revenue is allocated to DHCS to use as the nonfederal share of health care expenditures in accordance with the annual state budget process.

Source: DHCS Data Warehouse queried on October 20, 2021. CY 2020 data is preliminary and may change as more claims are received. *FFS & DMC, not including SNC. **Not billable.*** Cells suppressed for numbers less than 11 ***** Suppressed for complementary cell