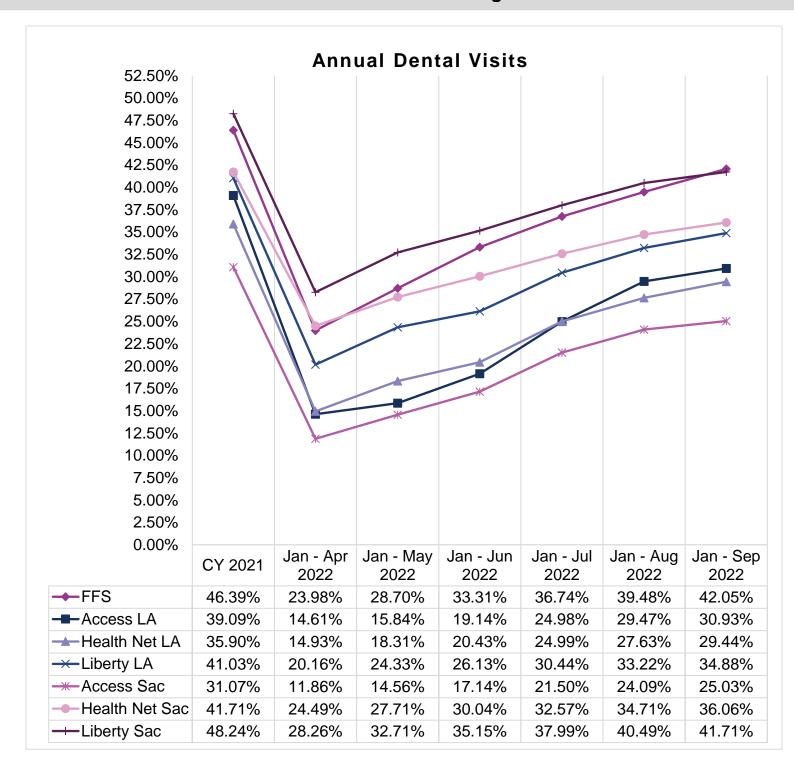


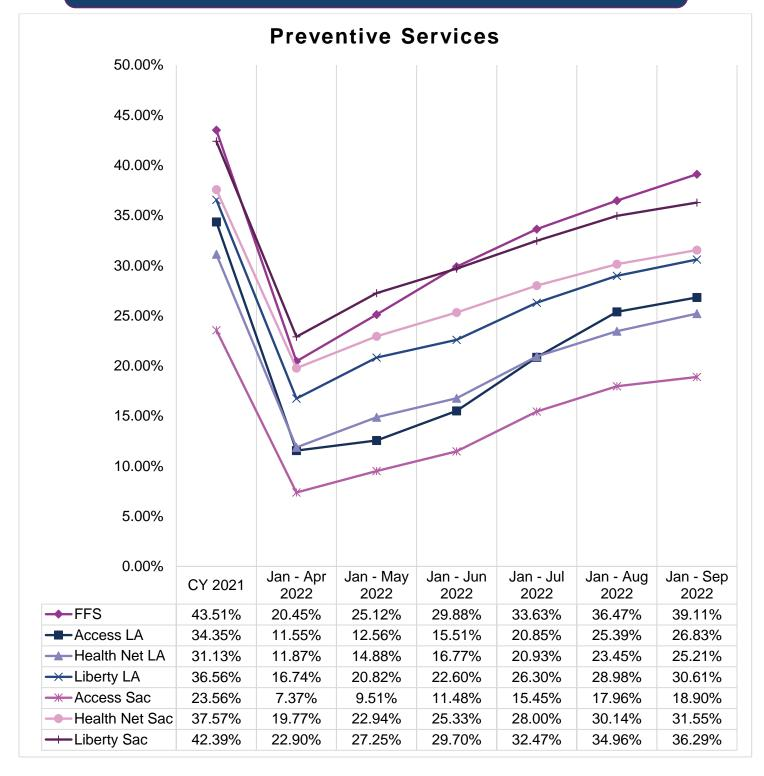
Dental Fee-For-Service (FFS) and Dental Managed Care (DMC) Performance Fact Sheet (November 2022)

Dental Utilization in Children Ages 0-20



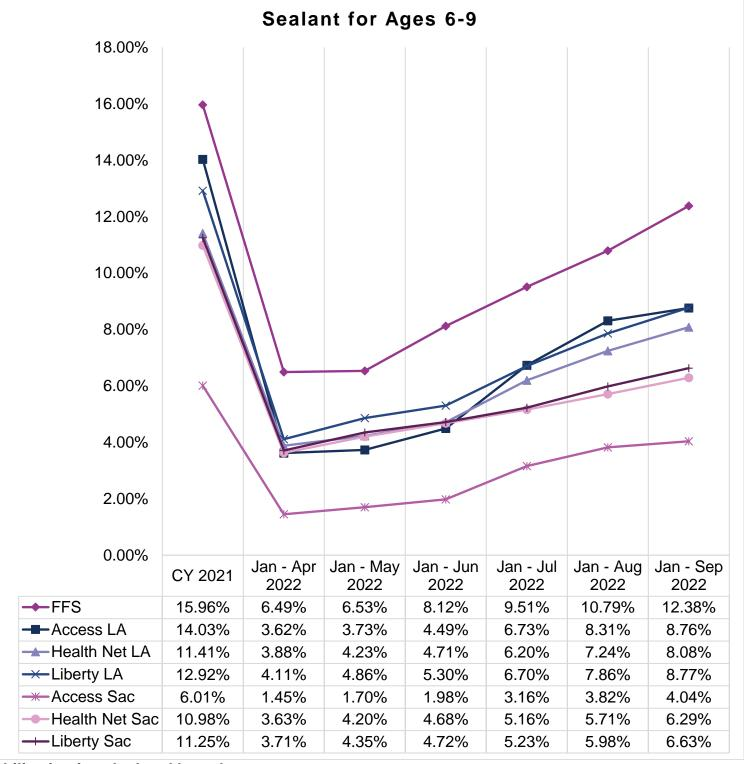
- Numerator: Number of members in the denominator who received any dental service (Current Dental Terminology (CDT) D0100-D9999 or Current Procedural Terminology (CPT) 99188), including dental encounters at safety net clinics (SNC).
- Denominator: Number of members with at least 90 days continuous enrollment in the same plan during the measurement period.





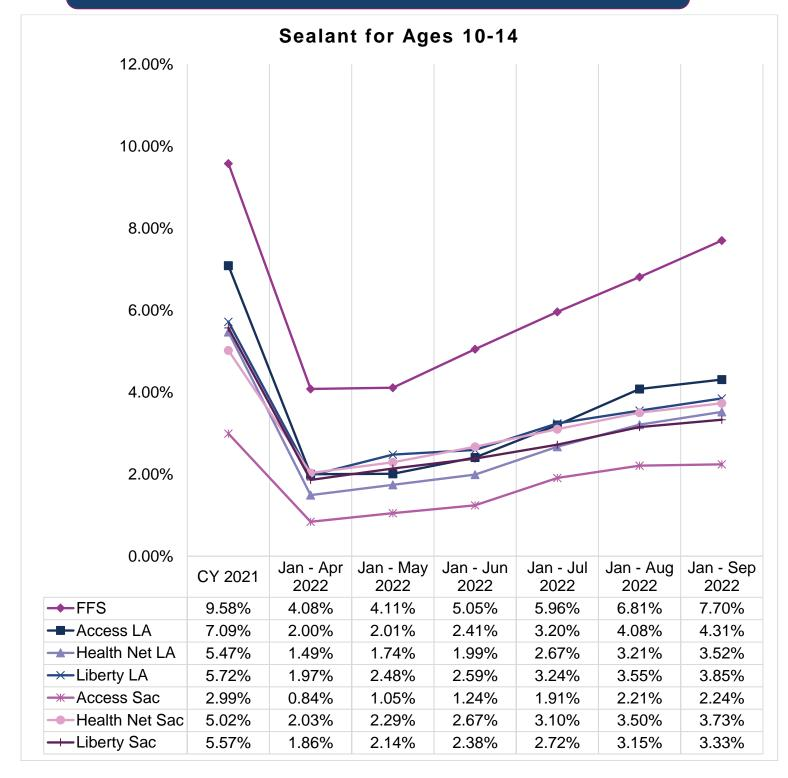
- Numerator: Number of members in the denominator who received any preventive dental service (CDT D1000-D1999 or CPT Code 99188), including dental encounters at SNCs.
- Denominator: Number of members with at least 90 days continuous enrollment in the same plan during the measurement period.





- Numerator: Number of members in the denominator who received a dental sealant (D1351) on a permanent first molar, including dental encounters at SNCs.
- Denominator: Number of members ages 6-9 with at least 90 days continuous enrollment in the same plan during the measurement period.

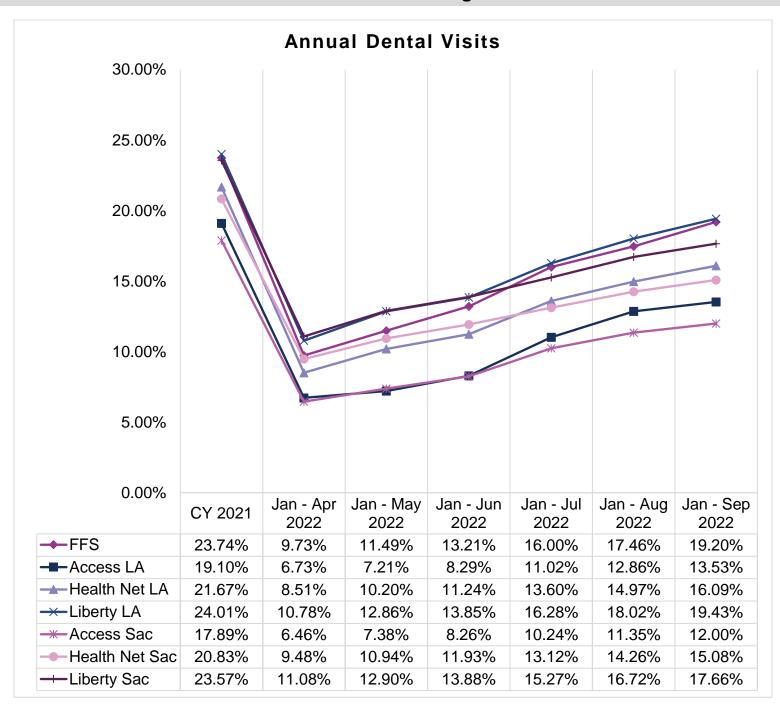




- Numerator: Number of members in the denominator who received a dental sealant (D1351) on a permanent second molar, including dental encounters at SNCs.
- Denominator: Number of members ages 10-14 with at least 90 days continuous enrollment in the same plan during the measurement period.

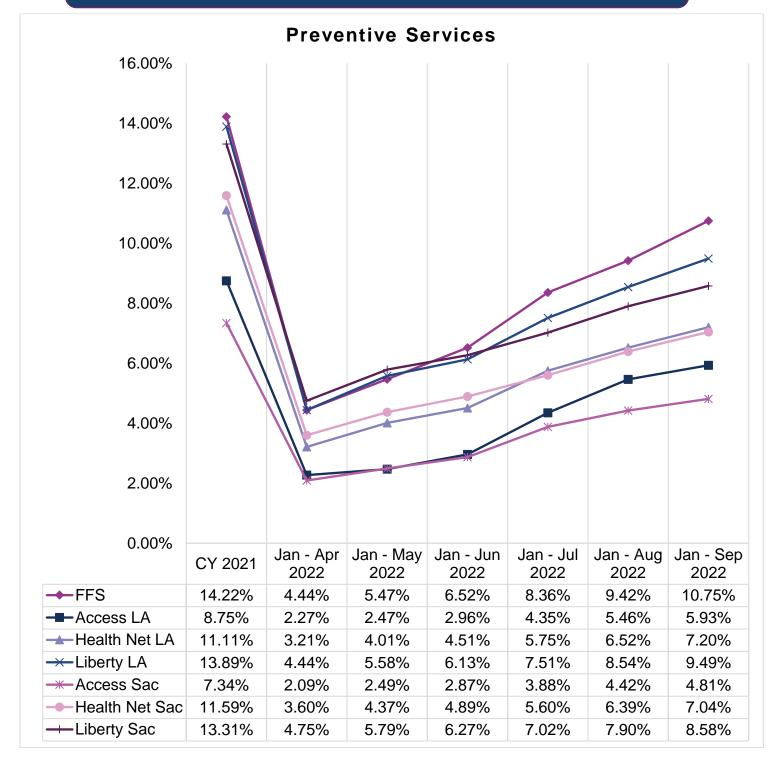


Dental Utilization in Adults Ages 21+



- Numerator: Number of members in the denominator who received any dental service (CDT D0100-D9999), including dental encounters at SNCs.
- Denominator: Number of members with at least 90 days continuous enrollment in the same plan during the measurement period.





- Numerator: Number of members in the denominator who received any preventive dental service (CDT D1000-D1999), including dental encounters at SNCs.
- Denominator: Number of members with at least 90 days continuous enrollment in the same plan during the measurement period.



Data Source for all Charts: FFS claims processed through the California Dental Medicaid Management Information System (CD-MMIS); DMC claims received via encounter data submission from DMC plans; CPT 99188 and SNC claims processed through the California Medicaid Management Information System (CA-MMIS) as of November 30, 2022.

Rendering Provider Data - September 2022

Los Angeles and surrounding counties

Category	Count	Percentage	
FFS Only	5,725	83%	
FFS and DMC	1,068	15%	
DMC Only	124	2%	
Total Unduplicated Providers	6,917	100%	

Sacramento and surrounding counties

Category	Count	Percentage
FFS Only	138	30%
FFS and DMC	228	49%
DMC Only	99	21%
Total Unduplicated Providers	465	100%

Data Source: Count of providers enrolled in September 2022 who also provided services within the last year in dental offices or SNCs within Los Angeles, Sacramento, and surrounding counties (Orange, Riverside, San Bernardino, Ventura, Yolo, Placer, and El Dorado). FFS provider counts are provided by the Administrative Services Organization and DMC provider counts are provided by DMC plans. Providers are matched with claims for dates of services between October 1, 2021, and September 30, 2022, as of December 6, 2022, to identify the county the providers served.