

Medi-Cal SFY 2022-23 DRG Payment Policies

Provider Training
May 24 and 26, 2022

Agenda topics

- All Patient Refined Diagnosis Related Groups (APR-DRG) Background
- SFY 2022-23 Updates
- Cost Reporting
- Outlier Audits and Recalculation
- Further Information

Presentation available at: https://learn.medi-cal.ca.gov/

May 24 & 26, 2022

Submit questions at: DRG@dhcs.ca.gov

All results involving 3M[™] All Patient Refined DRG (APR-DRG) software is proprietary, owned, and licensed by 3M Health Information Systems. All rights reserved. 3M bears no responsibility for the use of its software.





DRG refresher training

Medi-Cal Learning Portal

https://learn.medi-cal.ca.gov/

Provider training webinars for previous SFYs

Provider Education and Bulletins

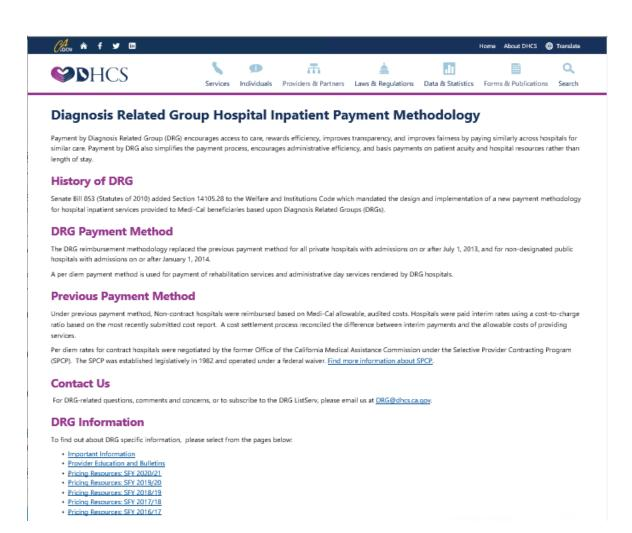
https://www.dhcs.ca.gov/provgovpart/Pages/DRG-Provider-Edu.aspx

- PDF versions of provider training presentations
- Bulletins notifying providers of changes to policies and procedures

DHCS DRG Webpage

https://www.dhcs.ca.gov/provgovpart/Pages/DRG.aspx

- Links to information about the DRG program and its history
- Pricing resources for each SFY, including DRG calculators, FAQs, and grouper settings



Policy history past SFYs

Policy changes for SFY 2018-19:

- Modified payment by severity of illness (SOI)
 - Increased higher-acuity policy adjustors for SOI 4
 - Reduced pediatric policy adjustor for SOI 1-3
- Adjusted outlier threshold and percent to payment ratio
- Decreased statewide base rate

Policy changes for SFY 2019-20:

- Increased statewide base rate
- Increased remote rural base rate
- Increased outlier threshold
- Reduced outlier percent to payment ratio

Policy changes for SFY 2020-21:

- Increased statewide base rate
- Increased remote rural base rate
- Policies remained the same as in SFY 2019-20

Policy changes for SFY 2021-22:

- Increased statewide base rate
- Increased remote rural base rate
- Modified payment by severity of illness (SOI)
 - Increased higher-acuity policy adjustors for SOI 4
- Adjusted outlier threshold



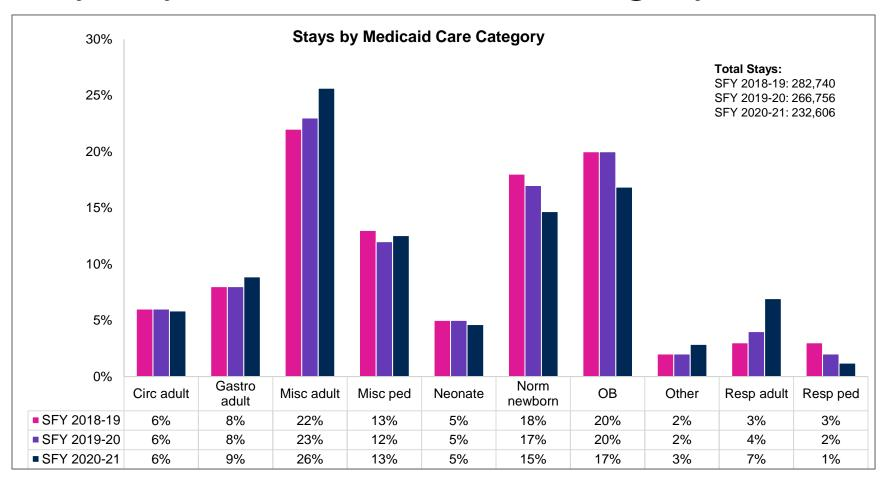
Trends past SFYs

- Stability, budget neutrality, access-to-care, transparency, and fairness are the guiding principles for policy decision making
- Total hospital stays have been decreasing while payments per stay continue to steadily increase
- Overall increase in more expensive, specialty service stays

- Actual outlier percent to payment ratios are greater than policy simulated results
- Distribution of stays and payments over time is generally similar among Medicaid Care Categories (MCCs)
- Effect on fee-for-service (FFS) stays and payments depend on the following three trends:
 - New Medi-Cal FFS enrollment
 - Beneficiary transitions from FFS to managed care plans
 - Actual DRG casemix and utilization



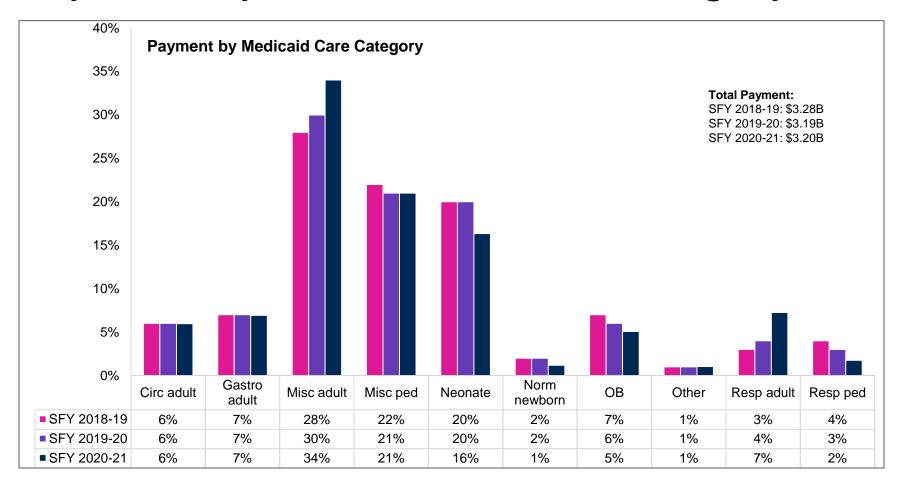
Stays by Medicaid Care Category



Data Source: CAMMIS Production Data | Dates Represented: 7/1/2018 –6/30/2021 paid through 9/13/2021 | Date Downloaded 9/20/2021



Payment by Medicaid Care Category

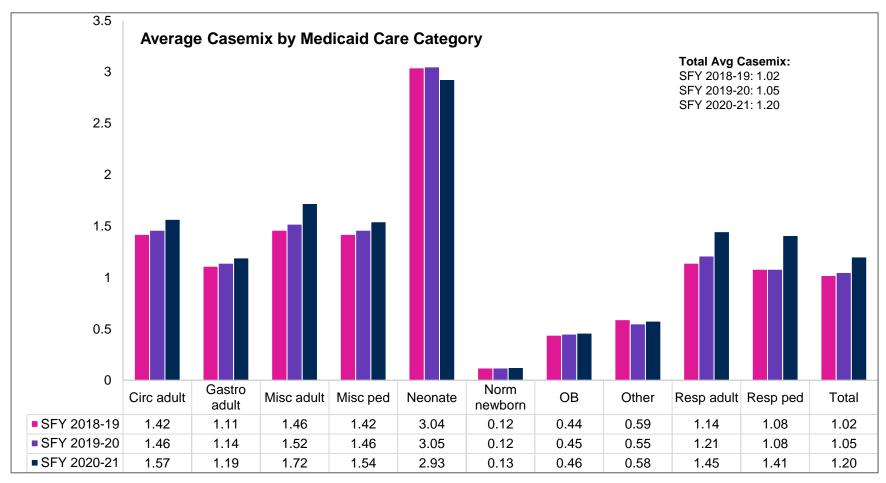


May 24 & 26, 2022

Data Source: CAMMIS Production Data | Dates Represented: 7/1/2018 -6/30/2021 paid through 9/13/2021 | Date Downloaded 9/20/2021



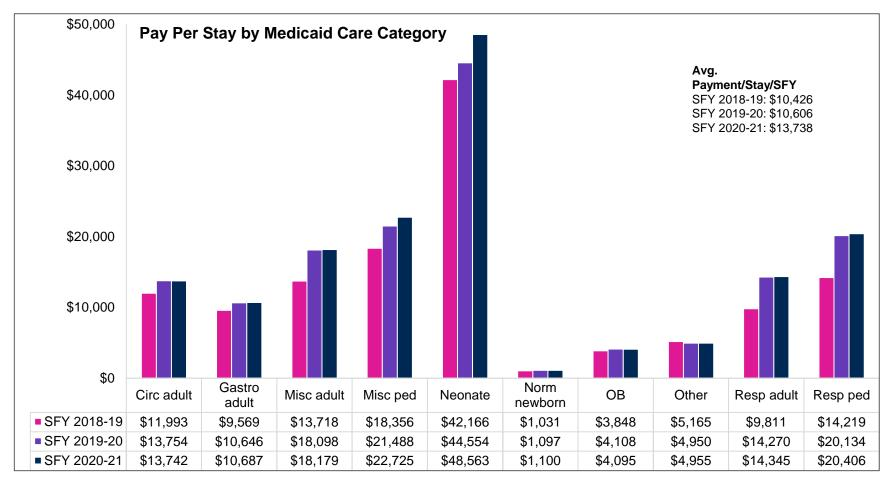
Casemix by Medicaid Care Category



Data Source: CAMMIS Production Data | Dates Represented: 7/1/2018 -6/30/2021 paid through 9/13/2021 | Date Downloaded 9/20/2021



Pay per Stay by Medicaid Care Category



May 24 & 26, 2022

Data Source: CAMMIS Production Data | Dates Represented: 7/1/2018 -6/30/2021 paid through 9/13/2021 | Date Downloaded 9/20/2021





SFY 2022-23 overview

- Minimal payment changes across hospitals remain a priority
- Regular technical updates include CCRs, wage index values, and the California wage area neutrality
- Move to 3M APR-DRG software version 39.1 (V39.1)
- Base rates increase for statewide and remote rural hospitals

- Slight updates to policy adjustors
- Maintain outlier percent of payment between 13-15%



SFY 2022-23 policy decisions

Technical annual updates:

- Wage area index values
- Wage area neutrality factor 0.9579
- CCRs
- Hospital specific relative weights (HSRV) V39.1
- Re-centered HSRV weights to align with CA population 1.0376

Impacts on individual hospitals will depend on actual utilization and casemix *Subject to federal approval

Policy changes from SFY 2021-22 to 2022-23*

- Statewide base rate: \$7,132
 - \$191 increase
- Remote rural base rate: \$16,486
 - \$1,395 increase
- Marginal cost percentage used in outlier payment calculation is reduced to 53%
 - 2% decrease
- Outlier threshold: \$73,000
 - \$6,000 increase



SFY 2022-23 overview

- Policy adjustors based on MCC and SOI
- Maintain a higher Designated
 Neonate payment policy
- Increase Misc. Pediatric, SOI-4
- Increase Resp Pediatric, SOI-4

SOI:	1-3	4
Circulatory Adult	1.00	1.00
Gastroent Adult	1.00	1.00
Misc Adult	1.00	1.00
Misc Pediatric	1.25	1.75
Neonate Des	1.75	2.30
Neonate Std	1.25	1.80
Normal newborn	1.00	1.00
Obstetrics	1.00	1.10
Other	1.00	1.00
Resp Adult	1.00	1.00
Resp Pediatric	1.25	1.80



Grouper software settings

For claims with admission dates on or after July 1, 2022

- Grouper Version 39.1
- HAC Version 39.1 for California Medicaid
- Entered Code Mapping: Remain on Version 39.1 Mapper

- Mapping Type: Historical for all SFY 2022-23 claims
- Grouper ICD Version Qualifier: The ICD Version Qualifier should be set to "0 ICD-10" in the grouper

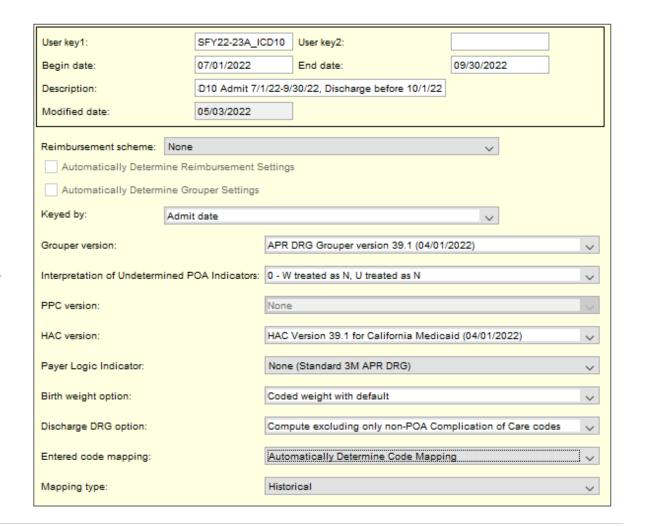
SFY 2022/23 Medi-Cal DRG Claims Grouper Setting Scenarios							
Scenario	Admit Date	Discharge Date	Grouper Version	Mapping	Mapper Version	HAC Version	
А	7/1/22 to 9/30/22	Before 10/1/22	39.1	Historical	39.1	39.1 for California Medicaid	



Grouper software settings

SFY 2022-23 DRG admit date on or after 7/1/22

- The Mapper and HAC will subsequently be updated for discharges on or after 10/1/22
- The complete SFY 2022-23 grouper software settings document will be available on the DRG web page
 - A CSV file to expedite installation of the new settings, instead of adding them manually, will be available as well.







Cost report submission

Cost report submission requirements:

- Cost Reporting and Tracking Section (CRTS) reviews cost reports and determines acceptance or rejection
- Cover letter (Includes the detail of special circumstances, contact personnel, etc.)
- Signed copy of CMS 2552-10
- CPA audited financial statements (covering the entire financial period reported)
- Working trial balance (in Excel format) and grouping schedules

- Working papers used to prepare the CMS 2552-10 (specifically A-6 and A-8)
- Email cost report submissions to Acute.Submissions@dhcs.ca.gov
- Email cost report submission questions to Acute.Questions@dhcs.ca.gov



Common causes for cost report rejection

- Not reporting on the correct CMS 2552-10 Title Schedules
 - DRG hospitals must be reported on Title V
 - DPH hospitals must be reported on Title XIX
 - Administrative day data must be reported under Title XIX

- Reporting freestanding Federally Qualified Health Centers (FQHCs) and Rural Health Centers (RHCs) on the CMS 2552-10
 - Only Medicare Certified Provider-Based FQHCs and RHCs can be reported on the CMS 2552-10
- Not all of the schedules on the CMS 2552-10 have the same run date and time, including certification page
 - The schedules on the CMS 2552-10 must be from the same cost report run
 - Schedules on the CMS 2552-10 are not complete, mathematically accurate and/or flow from schedule to schedule



Common causes for cost report rejection (con't)

- The Quality Assurance Fees (QAF) have not been completely eliminated from the CMS 2552-10
- Not submitting a copy of the Certified Public Accountant (CPA) audited financial statements with the CMS 2552-10
 - If the cost report is due and audited financials are still in preparation, submit a filing extension request to <u>Acute.Questions@dhcs.ca.gov</u> and include the extension reason and additional time needed to file the cost report with audited financial statements



Common reasons for cost report adjustments

- 1. Reported cost and statistics do not agree with source documents
- 2. Overstating costs or including non-reimbursable costs in reimbursable cost centers on Schedule A
- 3. Miscellaneous revenue being offset against non-reimbursable cost centers on Schedule A-8
- 4. Excluding statistics for non-reimbursable cost centers on Schedule B-1

- 5. Revert simplified method statistics to standardized statistics per CMS Pub. 15-2.
- 6. Not including observation bed days or misreporting the census for total patient days on Schedule D-1
- 7. Reconciling Medi-Cal Days and Ancillary Charges to the Fiscal Intermediary payment summary on Schedules D-1 and D-3
- 8. Not including all Medi-Cal Charges on Schedule E-3
- 9. Not eliminating all (including FQHCs and RHCs) provider based physicians' professional component costs from Schedule A-8 (via Schedule A-8-2) and Schedule C
- 10. Not applying RCE limits to provider based physicians' provider component costs on Schedule A-8-2



CCR review and correction

- CCR (cost-to-charge ratio) calculation
 - Total Medi-Cal Costs (W/S E-3, Part VII, Column 1, Line 4) / Total Medi-Cal Charges (W/S E-3, Part VII, Column 1, Line 12)
- CCRs for FYE 2020 were provided to the Safety Net Financing Division (SNFD) in November 2021 and used for rate setting for SFY 2022-23
- Review of CCR changes from the prior year
 - Less than 5% difference No further review
 - Greater than 5% difference CCR narrative must be completed to identify causes such as:
 - Reporting error in prior or current year
 - Changes in services provided
 - Changes in utilization
- If amended cost report is accepted by CRTS by December 31, CRTS will forward revised CCR to SNFD for inclusion in the rate setting for the next fiscal year





Overview

DHCS – DRG Outlier Recalculation Policy:

- DRG Post Payment Review
 - Material change between reported/paid CCR and contemporaneous audited CCR, outlier payments may be subjected to recalculation
 - Current policy defines a material change as a \$10,000 aggregate claims change and total outlier payments of at least \$500,000 and above in aggregate annually
 - The Department has discretion to review hospitals with material misstatements even if the outlier payments for the period do not meet the \$500,000 threshold
 - Usually part of the Cost Report Audit, but may be a separate audit report if necessary



Overview (con't)

DHCS – DRG Outlier Recalculation Policy:

- Will result in either over or under payment
- Paid CCRs The cost to charge ratio used to pay outlier claims

May 24 & 26, 2022

- Audited CCRs The cost to charge ratio based on the contemporaneous audited cost report
 - On audit report DRG schedule 1

Timeline – 36 months Statue of Limitations:

- All audits of hospital cost reports have a 36-month statute of limitation from the date of cost report submission
- Hospitals with separate rate setting components (i.e. Distinct Part Nursing Facility) may have the
 outlier recalculation issued separately from the cost report but within the 36-month statute of
 limitation



What cost report periods are used

May 24 & 26, 2022

Cost Reports Used to Determine the Paid CCR:

- DRG SFY 2018-19 Cost Report FYE 2016
- DRG SFY 2019-20 Cost Report FYE 2017
- DRG SFY 2020-21 Cost Report FYE 2018
- DRG SFY 2021-22 Cost Report FYE 2019
- DRG SFY 2022-23 Cost Report FYE 2020





Reminders for accurate billing and pricing

- Include infant birth weights and gestational age codes on the UB04
- Vaginal Deliveries (obstetric stays) must include current procedure codes as well as diagnosis codes or the claim will deny
- Reference the DRG Hospital Characteristics File on the DRG website for your hospital-specific base rate and CCR
- Use the year-specific pricing resources such as the DRG Pricing Calculators and FAQs on the DRG website to understand pricing and predict payment
 - The calculator is intended to be helpful to users to estimate pricing, but it cannot capture all the editing and pricing complexity of the Medicaid claims processing system
 - In cases of difference, the Medicaid claims processing system is correct



Reminders for accurate billing and pricing (con't)

- Meet treatment and service authorization requirements (TAR/SAR)
- Reference the Medi-Cal Provider Manual
- Reference Provider Bulletins regarding claims processing often
- Reference Medi-Cal Inpatient Claims Processing Updates or DRG billing updates at https://www.dhcs.ca.gov/provgovpart/Pages/DRG-Provider-Edu.aspx
- Medi-Cal Billing Phone Support Services 1-800-541-5555



Looking ahead

- Monitor 3M's changes to APR-DRG grouper weights when released
- Continue to review Medi-Cal policy and payment levels
 - Monitor impact of payment policy changes
- Monitor legislation
- DRG payment system integrity
 - DRG validations
 - Update procedure and diagnosis codes when appropriate

May 24 & 26, 2022

High-dollar claim review



Keep in touch

Section Chief

Panayiotis Fotopoulos
Safety Net Financing Division
Department of Health Care Services
(916) 348-7685
Panayiotis.Fotopoulos@dhcs.ca.gov

DRG Mailbox
DRG@dhcs.ca.gov

With Thanks To

DHCS: Loni Anderson, Serene Erby, Karen del Gallego, Julie Hoang, Edwin Narayan, Cristina Xiong



